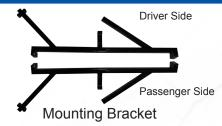


INSTALLATION INSTRUCTIONS

INCLUDED: **Mounting Bracket's U-Bolts** Hardware Pack

TOOLS NEEDED: Cordless Drill 17mm Socket 17mm Wrench






Madjax recommends professional installation. If you choose to not have this product installed by a professional, we highly recommend that you exercise caution, care, and patience when installing this product as it involves drilling holes into your cart's body.

- (A) Place smaller U-Bolt over front of frame as shown.
- (B) Place larger U-Bolt over frame located directly under the front of the battery well.










Place bracket under frame with the tab in picture hooked to top of frame directly behind pedal box.

Guide U-Bolts through bracket and hand tighten supplied hardware.






Using a 17mm socket, tighten U-Bolt hardware on front and center locations. Be sure hardware is tightened evenly.

Using the 10mm x 55mm hardware attach step to bracket with 17mm socket and wrench. Once all 4 bolts are in place then tighten.

*Repeat steps 1-5 on other side.



INSTALLATION COMPLETE

VISIT WWW.MYMADJAX.COM FOR MORE INSTALLATION VIDEOS.

*E-Z-GO®, E-Z-GO® TXT®, E-Z-GO® FREEDOM TXT®, E-Z-GO® CUSHMAN®and E-Z-GO® RXV® are registered trademarks of Textron Innovations, Inc. Club Car®, Club Car® Precedent®, and Club Car® DS® are registered trademarks of Ingersoll Rand, Inc. Yamaha®, Yamaha® Drive®, G-14®, G-16®, G-19®, and G-22® are registered trademarks of Yamaha Golf-Car Company. Any reference to Club Car®, E-Z-Go®, or Yamaha® or their associated trademarks, word marks, and products are only for purposes of identifying golf carts with which this Madjax product is compatible. Madjax products are aftermarket parts and are not original equipment parts. Madjax is not connected to, affiliated with, sponsored by, or endorsed by either Textron Innovations, Inc., Ingersoll Rand, Inc., Yamaha Golf Cart Company, or any of their parent or subsidiary companies.

PACK

- 2- Square U-Bolts 10mm x 40mm x 104mm
- 2- Square U-Bolts 10mm x 40mm x 104mm
 2- Square U-Bolts 10mm x 68mm x 100mm
 8- 10mm x 55mm hex bolts
 24- 10mm flat washers
 16- 10mm lock nuts

